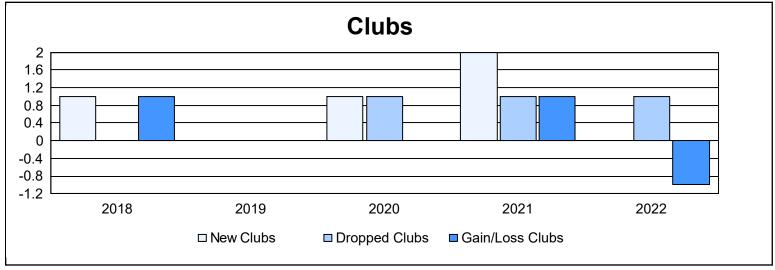
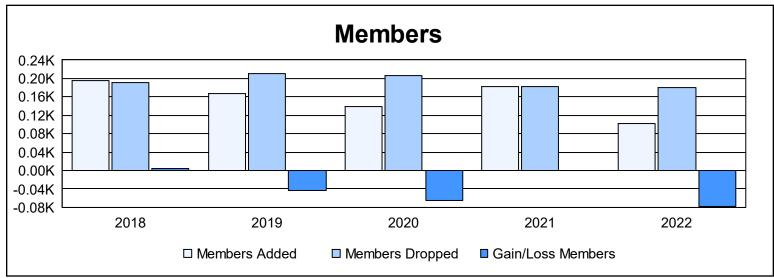
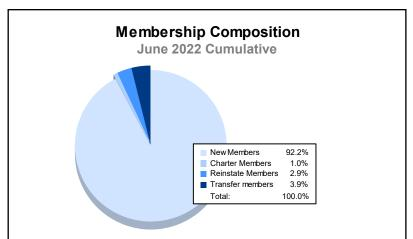
District 33 S

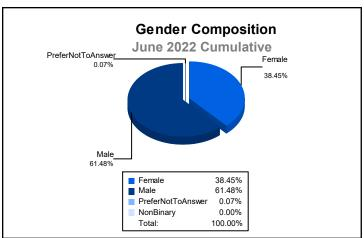
As of June 2022 Cumulative

Year	New Clubs	Dropped Clubs	Gain/ Loss Clubs	New Members	Charter Members	Reinstate Members	Transfer Members	Total Member Added	Total Members Dropped	Gain/ Loss Members
2017-2018	1	0	1	157	23	6	10	196	191	5
2018-2019	0	0	0	148	2	4	13	167	211	-44
2019-2020	1	1	0	103	27	2	8	140	206	-66
2020-2021	2	1	1	102	56	15	10	183	182	1
2021-2022	0	1	-1	94	1	3	4	102	181	-79
Average	1	1	0	121	22	6	9	158	194	-37









MBR0065 Page 2 of 2 9/12/2022 2:34:22PM